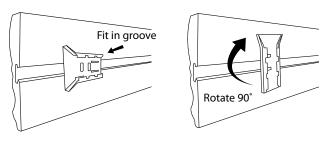
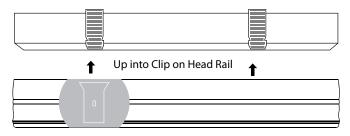
## Adjustable Coronado Valance™ Clip Installation Instructions

#### 1) INSTALL SLIDE INTO BACK OF VALANCE

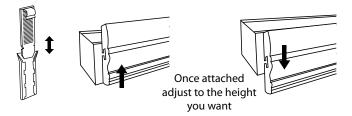


#### 2) INSTALL CLIPS ONTO HEAD RAIL



**BEHIND VALANCE** 

### 3) SLIDE VALANCE INTO CLIPS ON HEAD RAIL



# 3 DAY BLINDS.

America's Window Covering Specialists. Since 1978

1-888-353-3DAY | www.3day.com

Part # 00001-010-000 Rev 12-07 © Copyright December 2007 | 3 Day Blinds, INC.